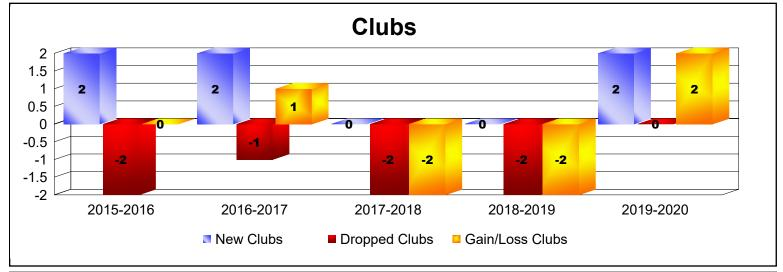
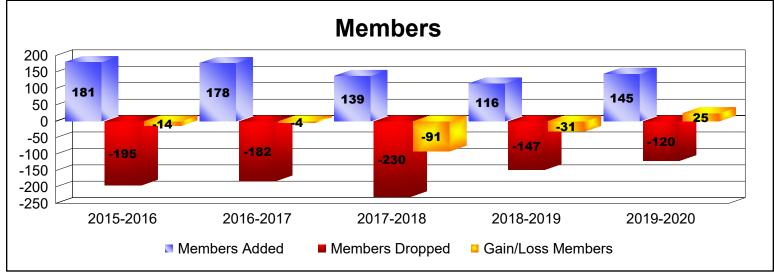
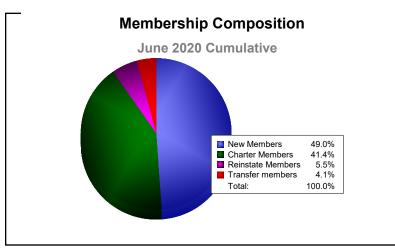
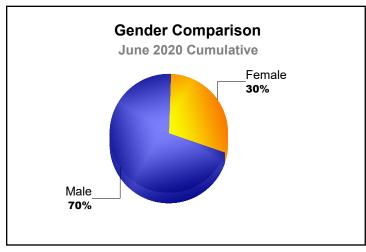
District 20 N As of June 2020 Cumulative

Year	New Clubs	Dropped Clubs	Gain/ Loss Clubs	New Members	Charter Members	Reinstate Members	Transfer Members	Total Member Added	Total Members Dropped	Gain/ Loss Members
2015-2016	2	-2	0	123	46	5	7	181	-195	-14
2016-2017	2	-1	1	111	50	6	11	178	-182	-4
2017-2018	0	-2	-2	119	3	12	5	139	-230	-91
2018-2019	0	-2	-2	99	0	6	11	116	-147	-31
2019-2020	2	0	2	71	60	8	6	145	-120	25
Average	1	-1	0	105	32	7	8	152	-175	-23









MBR0065 Page 1 of 1 7/7/2020 3:39:11AM